

# USER GUIDE

# LOCKED-DOWN BROWSER FOR WINDOWS

#### INTRODUCTION

This document explains how to install and configure the Janison Replay Application (Replay) to a Windows device. Replay is the secure browser that allows students to participate in tests delivered through the test player in the Assessments Portal\*.

Replay is designed to:

- Prevent students from accessing other applications, web pages, software or hardware features and only provides access to the test player.
- · Prevent use of operating system commands such as functions accessed by Ctrl-Alt-Delete.
- Disable features such as the camera, spell check, screenshot, home, keyboard shortcuts, back and power buttons.
- Prevent execution in a virtual machine or a virtual desktop (e.g. Citrix Virtual desktops, VMware or Parallels on Mac)

Replay is also referred to as a 'locked-down browser'.

\**Note*: Not all assessments require a locked-down browser. Consult the test specifications for each assessment at <u>https://www.icasassessments.com/</u>.

#### SUPPORTED DEVICES

You will need to load Replay to the student devices prior to running a test session.

Replay supports the following Windows devices:

- Laptop
- Desktop PC

#### SUPPORTED OPERATING SYSTEMS

Replay supports Windows 7 SP1 and later.

Note: Support excludes Windows 10 S

#### Bandwidth

A guideline for required bandwidth is 512 Kbps (0.512 Mbps) minimum download speed per 20 concurrent users.

There is no additional bandwidth requirement for locked-down browser use, once the application has been installed.

Replay installation

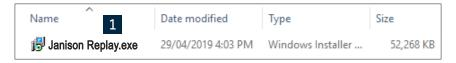
Run the install file.

1

#### **REPLAY INSTALLATION**

*Note*: All student devices need to be connected to the internet so that you can download Replay and install it.

Go to <u>https://www.icasassessments.com/support-locked-down-browser</u> to download the .exe install file.



A setup assistant displays.



2 Select Next.

🔯 Janison Replay - Setup	×
Installing Janison Replay	
Copyright © 2017 Janison. All rights reserved.	^
THIS SOFTWARE IS PROVIDED BY THE COPYRIGHT HOLDERS AND CONTRIBUTORS"AS IS" AND ANY EXPRESS OR IMPLIED WARRANTIES, INCLUDING, BUT NOTLIMITED TO, THE IMPLIED WARRANTIES OF MERCHANTABILITY AND FITNESS FORA PARTICULAR PURPOSE ARE DISCLAIMED. IN NO EVENT SHALL THE COPYRIGHTOWNER OR CONTRIBUTORS BE LIABLE FOR ANY DIRECT, INDIRECT, INCIDENTAL, SPECIAL, EXEMPLARY, OR CONSEQUENTIAL DAMAGES (INCLUDING, BUT NOTLIMITED TO, PROCUREMENT OF SUBSTITUTE GOODS OR SERVICES; LOSS OF USE,DATA, OR PROFITS; OR BUSINESS INTERRUPTION) HOWEVER CAUSED AND ON ANYTHEORY OF LIABILITY, ✓ I accept the license agreement	~
Back Next Cance	I

#### 3

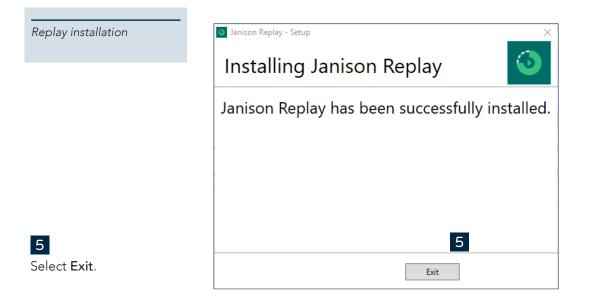
If you agree with the terms in the license agreement, select **Next**.

🗿 Janison Replay - Setup	×
Installing Janison Replay	0
Installation path for Janison Replay	
C:\Program Files (x86)\Janison Replay	Browse
Device ID for Janison Replay on this device	
Enter a Device Name for Janison Replay on this device. (default: Machine Name)	
WORKSTATION09	
Back Next	Cancel

Janison Replay - Setup	nison	Replay	×
Installing Janison Replay.			
Total progress: 50%			
Processing "Janison Replay": 0%			
	Back	Next	Cancel

Replay installs.



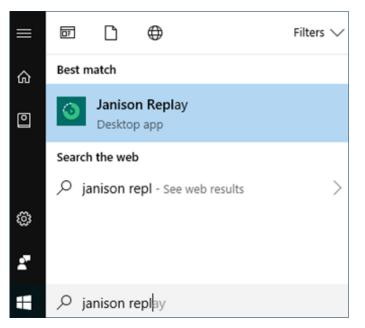


#### 6

Select the Janison Replay shortcut to launch Replay.

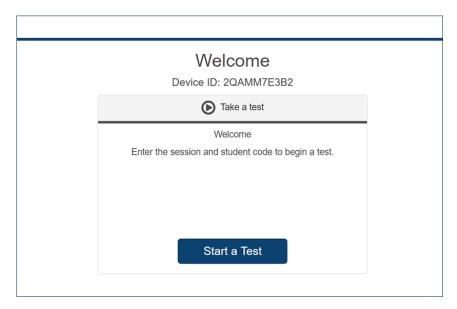
You can also launch the app by selecting the windows key and typing 'Janison Replay' and then selecting it.

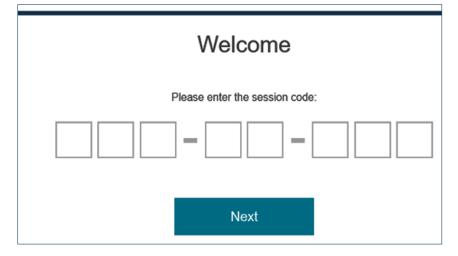




### LOCKED-DOWN BROWSER READINESS TEST

Once the locked-down browser (Janison Replay) has been downloaded, open it on the relevant student device (using the internet connection/network that will be used on the day of the assessment). A student device has passed the Locked-Down Browser Readiness Test if you can see both of these screens below. Locked-down browser readiness test





The device is now ready for the student to take the test. An **Exit Janison Replay** link is available at the bottom right of the screen and can be used at any time prior to the student starting the test. The school coordinator will schedule the test sitting within the official testing window for the chosen assessment.

On the day of the test students will be provided with a session code and their one-time code. Students will use these to access the test.

#### Note to parents and carers:

Should you have any issues or questions relating to the download of Replay, please contact your child's school.

## HELP

Access the support resources at <u>https://www.icasassessments.com/support</u> Contact details are at <u>https://www.icasassessments.com/contact-us</u>



© 2021 Copyright in this publication is owned by Janison Solutions Pty Limited, unless otherwise indicated or licensed by a third party. This publication and associated testing materials and products may not be reproduced, in part or whole, in any medium; and may not be distributed or sold to third parties except with the express permission of Janison Solutions Pty Ltd or the relevant copyright owner.