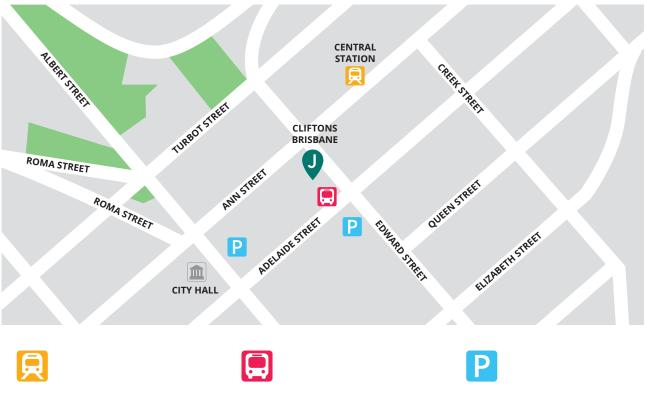
### BRISBANE

### CLIFTONS, LEVEL 24, 288 EDWARD STREET, BRISBANE



NEAREST TRAIN STATION

**Central Station** 2 minute walk

### NEAREST BUS STOP

Ann Street Bus Stop 9 1 minute walk

Adelaide Street Bus Stop 24 1 minute walk

### NEAREST PARKING STATION

King George Square 2 minute walk

Queens Plaza 1 minute walk

### CONTACT DETAILS

Phone: 1800 931 775 Email: icasassessments@janison.com



### SYDNEY

### JANISON EXAM MANAGEMENT, LEVEL 3, WENTWORTH PARK GRANDSTAND, WATTLE STREET ENTRANCE, ULTIMO





#### NEAREST TRAIN STATION

Wentworth Park Light Rail 5 minute walk

**Central Station** 25 minute walk 

### NEAREST BUS STOP

Harris St at Allen St Bus Stop 7 minute walk Ρ

#### NEAREST PARKING STATION

Harris Street 14 minute walk

**Broadway Shopping Centre** 16 minute walk

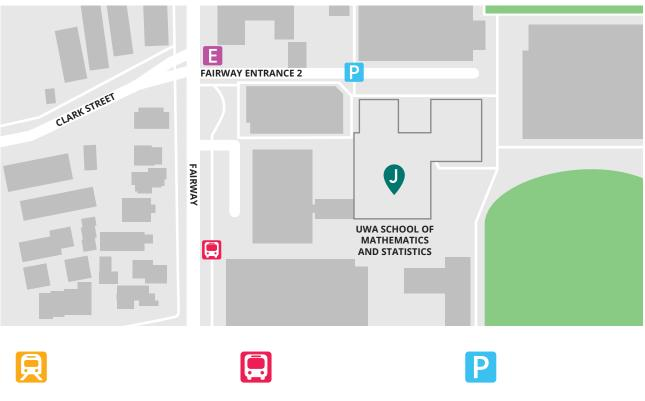
### CONTACT DETAILS

Phone: 1800 931 775 Email: icasassessments@janison.com

Janison
Exam Management.

### PERTH

### UWA SCHOOL OF MATHEMATICS AND STATISTICS, CRAWLEY CAMPUS BUILDING 223, ROOM G17, 35 STIRLING HIGHWAY, CRAWLEY



NEAREST TRAIN STATION

Loch Street Station 33 minute walk

**Elizabeth Quay Station** 47 minute walk NEAREST BUS STOP

Fairway after Clark Street Bus Stop 2 minute walk

Stirling Highway After Fairway Bus Stop 5 minute walk NEAREST PARKING STATION

**P16** 2 minute walk



NEAREST UNIVERSITY ENTRANCE

Fairway Entrance 2

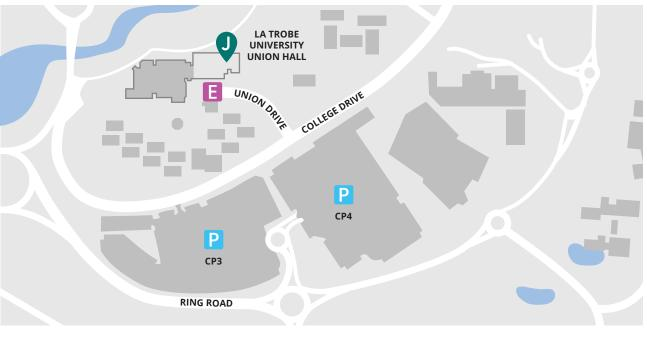
### CONTACT DETAILS

Phone: 1800 931 775 Email: icasassessments@janison.com

## Janison Exam Management.

### **MELBOURNE**

### LA TROBE UNIVERSITY UNION HALL, THE ODEON, MOAT DRIVE, BUNDOORA





NEAREST TRAIN STATION Reservoir Train Station



### NEAREST BUS STOP

Science Drive, La Trobe University 7 minute walk Ρ

NEAREST PARKING STATION

**CP3 & CP4** 2 minute walk



#### NEAREST UNIVERSITY ENTRANCE

Union Drive (off College Drive)

### CONTACT DETAILS

Phone: 1800 931 775 Email: icasassessments@janison.com

## Janison Exam Management.